

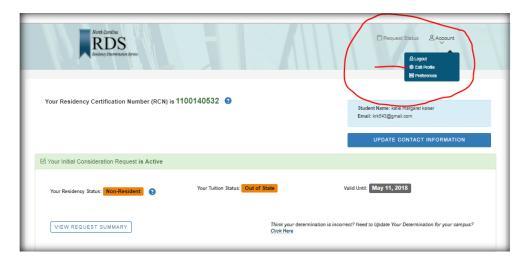
BE CAREFUL BE ACCURATE BE DONE -- OR -- START AGAIN

RDS uses CFNC profile information. If your Name, SSN, or Date of Birth is incorrect, RDS and the College cannot use your information. You must START AGAIN.

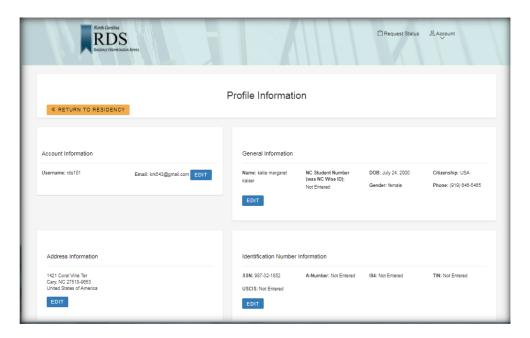
CRITICAL: Your RDS PROFILE information must be same as on college admission application.

If you make an error in your RDS profile:

- 1) LOGIN to RDS at www.NCresidency.org
- 2) On RDS STATUS PAGE select: "Account" menu (upper right corner) and click "Edit Profile"




- 3) EDIT PROFILE: VERIFY OR CORRECT NAME, SSN, DATE OF BIRTH (must be accurate)
- 4) Save updated data and press "Return to Residency" (orange button)

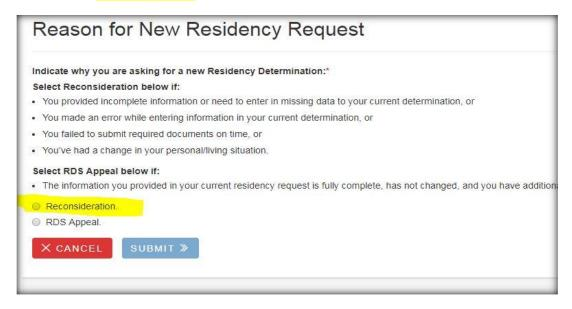




5) On RDS STATUS PAGE select: "Think your determination is incorrect? Click here"



- 6) CONSENT and AUTHORIZE:
- 7) SELECT: Reconsideration



- 8) Verify that your updated profile information (Name, SSN, and Date of Birth) is correct and accurate
- 9) WHEN COMPLETE, you must notify your campus so they can download your new residency determination
- 10) DISAGREE with the result of your RECONSIDERATION? Request an APPEAL within 10 days
- 11) QUESTIONS: Call RDS toll-free: 844-319-3640